

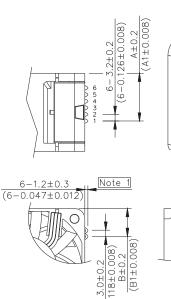


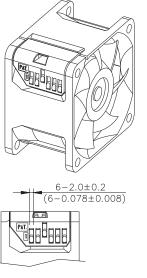
BRUSHLESS DC AXIAL FANS HOT SWAPPABLE FAN

Pitch Dimensions Drawing of Hot-Swappable Connector:

* Electrical Voltage: 250V Current: 5.0A max. Contact Resistance: 20m W max. * Mechanical Mating Force: 1.0kgf max (2.2lb) per contact Normal Force: 325gf (0.72lb) per contact * Physical

Contact: Phosphor Bronze(Plating Gold over nickel) Beryllium Bronze(Plating Gold over nickel, for GND pin) Plating: Nickal Housing: PC UL 94V-0





mm UNIT: -(INCH)

Note 1: The height of "GROND" pin is 2.2 0.3(0.087 0.012) mm for bottom contact application.

ö

APPLIED MODEL			MAX.			
		A	A1	В	B1	PIN #
AFB, AUB	60x25	18.7	0.736	14.3	0.563	5
AFB, ASB, AUB, EFB, HUB	80x25	18.7	0.736	15.3	0.602	5
AFB, ASB, AUB, EFB, FFB	90x25	18.7	0.736	16.2	0.638	5
EFB, FFB	120x25	16.5	0.650	19.0	0.748	4
FFB	40x28	20.4	0.803	10.75	0.423	5
FFB	60x38	23.2	0.913	13.5	0.531	6
FFB	80x38	31.3	1.232	15.7	0.618	5
FFB	120x38	24.6	0.969	35.2	1.386	6
EFB	120x32	21.5	0.846	18.6	0.732	5
GFB	80x51	34.1	1.343	15.7	0.618	6

MODEL	ITEM	LEVER	FAN GUARD	FAN LED	LED	SIDE CONTACT	BOTTOM CONTACT	MATING CONNECTOR
AFB, AUB	60x25	键						
AFB, ASB, AUB, EFB, HUB	80x25	键						
AFB, ASB, AUB, EFB, FFB	90x25	键						
EFB, FFB	120x25	键						
FFB	40x28	-	-		-		-	
FFB	60x38	键						
FFB	80x38	键						
FFB	120x38	键						
EFB	120x32	键						
GFB	80x51	键						

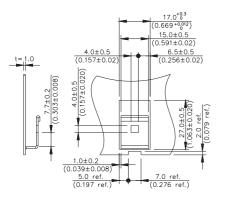
"●" Means these functions are optional, and can be designed in. All performance are the same as base fan. Specifications are subject to be changed without notice.



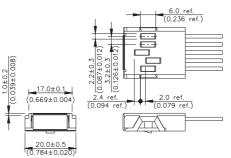


BRUSHLESS DC AXIAL FANS HOT SWAPPABLE FAN

Mating Contact Fixed Bracket Dimensions Drawing: (Advise)

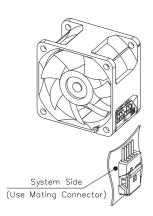


Mating Connector Dimensions Drawing: (For Side Contact Use Only)



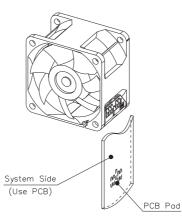


Application: Side Contact



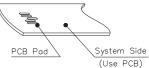
Exploded View:

Application: Side Contact



Application: Bottom Contact





Hot-Swappable Module View:

